

Impact 2 An innovative tool for estimating the impact of reproductive health programmes.

2015 version

### Introduction

Marie Stopes International (MSI) developed Impact 2 as part of our commitment to quantifying the impact of our work. This newly updated version of Impact 2 includes updated data sources and an updated methodology to harmonize results with the wider sector- including FP2020. It enables you to estimate your past, current and future contributions to national family planning (FP) use, contraceptive prevalence, and safe abortion or post-abortion care (PAC) services nationally. In addition, Impact 2 can be used to estimate the wider health, demographic, and economic impacts of these services.

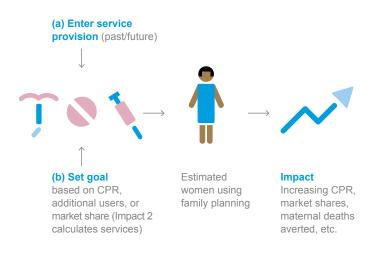
Impact 2 is useful for:

- Estimating increases in CPR and additional users reached based on family planning service provision data.
- Planning a realistic programme that makes a big difference at national level, and monitoring this contribution over time.
- Communication between service providers, national governments and donors, on the value of investing in reproductive health services.
- Motivating staff by expressing their achievements in more human terms; such as the number of women's lives they have saved.

# An innovative and unique model

Impact 2 is the first reproductive health model designed to run off service provision data— meaning it can be used to estimate the impact of services provided by a particular organisation, or, across the entire country. In addition, Impact 2 can be used both to estimate services needed to reach a goal<sup>1</sup> (b), as well as monitoring progress over time (a). Most other tools only allow the bottom route (b).

Impact 2 can be used both from the national perspective (covering all services provided in the country) as well as from an organisational perspective (accounting for issues such as substitution between providers) — see page 2 for details.



<sup>1</sup>The Impact 2 model is a tool to help your programme set realistic goals and plan for future provision within the allocated resources available. It is important that programmes ensure that all clients are able to make an informed and voluntary choice of what FP method to use.

This newly updated version of Impact 2 includes updated data sources and an updated methodology to harmonize results with the wider sectorincluding FP2020.

#### At the national level

This feature allows the benefits of Impact 2 to be easily harnessed for national-level analysis. Innovative features include:

- Developing 'bottom-up' CPR estimates based on nationally representative service data (e.g. HMIS data).
- Estimating services needed, and resulting impacts, of reaching national goals to increase CPR or reach additional users.
- Allowing for easy monitoring of year-on-year progress towards these goals based on annual service provision data.

### At the organisation level

By considering the unique perspective of an individual service delivery organisation, Impact 2 helps organisations think about who they are reaching, and how this translates to national-level changes. Some women who are "new" to a provider may not be new to using contraception. While it is important to ensure these women have access to high quality services and a full choice of methods, providing these clients with services will not result in nationallevel increases in contraceptive use (illustrated below).

An organisation can increase its coverage without having any impact on national level contraceptive use. Impact 2 helps show this difference.







#### Increasing CPR

Because your programme reached women who were not already using contraception, you contributed to a nationallevel CPR increase.

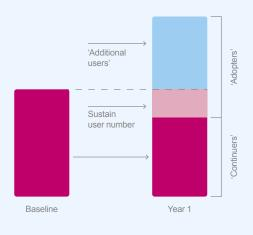
Impact 2 addresses this issue by including a "client profile" which shows what proportion of clients are:

- Adopters: clients who were not using a modern family planning method before receiving services.
- Continuers: clients who were already using a modern family planning method which they received from the service delivery organisation.
- Provider changers: clients who were already using modern family planning, but previously received their method from a different provider.

This feature is optional, but, when included you will see results showing your programme's estimated contribution to increasing CPR, reaching additional users, and incremental and national level impacts.

### In the context of FP2020

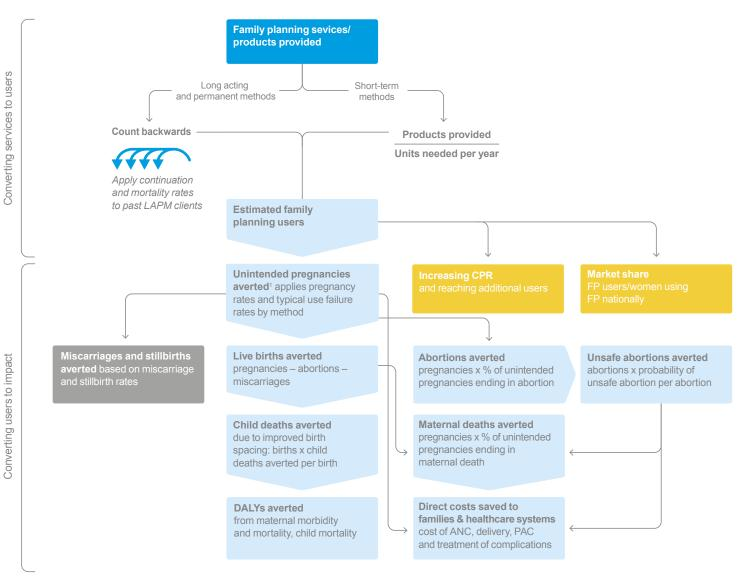
Family Planning 2020 (FP2020) aims to expand family planning to 120 million additional women in the poorest countries of the world by 2020. This is in addition to sustaining services to the 260 million women already using modern contraception in these countries<sup>1</sup>.



In order to fully understand progress towards this important goal, we must look at the full picture of contraceptive use, ensuring that we are both sustaining existing levels of use, and, reaching additional women. For individual organisations, efforts must be made to sustain their own baseline contributions while also expanding services to women not already using FP.

<sup>1</sup>In reality, family planning use is dynamic since women's need for contraception changes over time. Therefore, it will not be the same 260 million individuals using modern contraception in 2020, but rather, efforts must be made to sustain this absolute number of users.

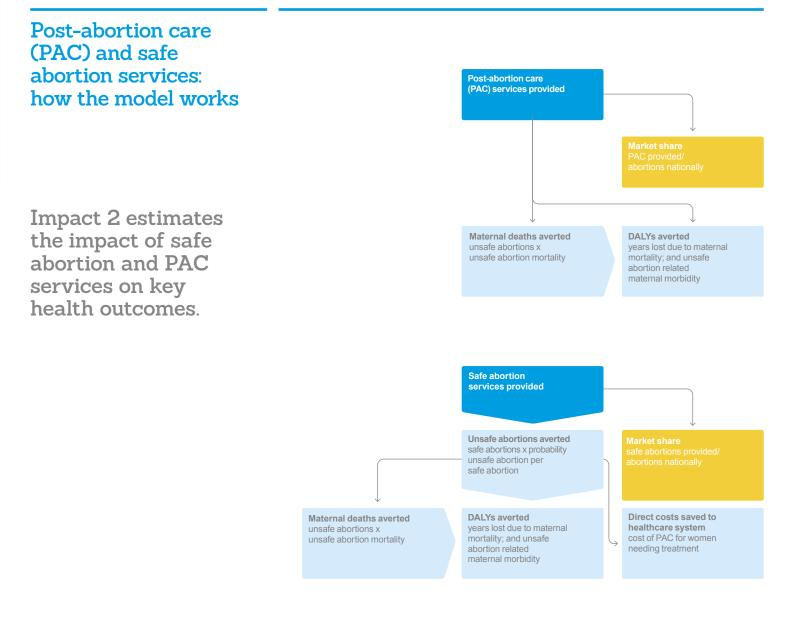
## Family planning services: how the model works



<sup>1</sup>In the 2015 updates of Impact 2 the distribution of pregnancy outcomes averted (e.g. live births, abortions) has been recalculated to reflect outcomes of unintended pregnancies. This change was based on a joint working group to harmonize assumptions used in FP impact models: http://www.popcouncil.org/uploads/pdfs/2014STEPUP\_MeasuringImpact.pdf

### Why convert services to users?

National data on contraceptive prevalence from a snapshot survey (eg DHS) includes women who started using their method in the year of the survey, but also those who are still using long-acting and permanent methods started in previous years. To compare results to the CPR, and, to get an idea of the total impact of family planning services, we need to estimate the total number of women using family planning in a given year, rather than just the total number who received services each year (ie clients).



### Who can use Impact 2?

Impact 2 is user-friendly are requires no expertise, apart from basic Excel skills. It has already been pre-loaded with data for all developing countries, from sources including DHS, UN Population Prospects, UN maternal and child mortality data, Global Burden of Disease, and Guttmacher Institute. This makes it quick and simple for you to harness this data, and apply it to your own service numbers. Impact 2 is updated on an annual basis to ensure data remains up to date. The last update was released in February 2015.

#### Limitations

This is a model, rather than a measure of real life. As such, the estimates it produces are only as good as the data and assumptions available. While we have used the best assumptions available and data for all developing countries, much of this data is:

- Reported infrequently difficult to establish trends over time.
- Not available at national level only sub-regional or regional estimates used.

Therefore, all results from Impact 2 should be reported as 'estimates' only.

#### **Marie Stopes International**

1 Conway Street Fitzroy Square London W1T 6LP

t: +44 (0)20 7636 6200 f: +44 (0)20 7034 2369 e: info@mariestopes.org w: www.mariestopes.org

Registered charity number: 265543 Company number: 1102208

Marie Stopes International delivers quality family planning and reproductive healthcare to millions of the world's poorest and most vulnerable women.

#### Acronyms

ANC Antenatal care CPR Contraceptive prevalence rate DALY Disability-adjusted life year DHS Demographic and Health Survey FP Family planning LAPM Long-acting permanent method of contraception MMR Maternal mortality ratio PAC Post-abortion care

### **Further information**

- Download Impact 2 and supporting materials: www.mariestopes.org/Impact-2
- Contact us: research@mariestopes.org
- Weinberger MB, Fry K, Boler T, Hopkins K.
  Estimating the contribution of a service delivery organization to the national modern contraceptive prevalence rate: MarieStopes International's Impact 2 model. BMC Public Health 2013, 13 (Suppl 2):S5



nis dolorrum acitia vendignihil molupta tiumquo eatquib usdant est, consequ iantion senimod ignatemqui quat. Nissintecae n ihilla volupta tescilibus aut esed quas sa nobis eariae